
Drako's Tour

CHILLO



Welcome to Chillon Castlel My name is Drako! Come with me and discover the secrets of this fortress. There are other dragons hidden here! And if you want to find out

And if you want to rentrivities everything about activities here at the castle go to: www.chillon.ch



THE FORTRESS OF CHILLON

A. The moat

Most of the time castles have a moat around them filled with water. At Chillon they didn't have to dig a moat because the castle is built on an island!

B. The drawbridge

It doesn't exist anymore but you can still see the pulleys that were used to let it down.

C. The crenalations

You can see the shape of the crenalations where the battlements used to be on the inner curtain and the keep. They look like drawings on the walls.

D. The arrow slits

You could shoot arrows through these openings of different shapes.

E. The turret

This small watch-tower is a lookout, where you can see far and wide.

F. The sentry walk

The sentries did armed guard duty on these high walkways. All the sentry walks lead to the keep.

G. The keep


This is the highest and strongest tower in the castle. It's where you would keep your treasure.



There's a winged dragon carved into the wood of one of the pieces of furniture.




The secret passage is an escape route from the bedroom. You can go through a door to a bridge and then get into the keep for <mark>safety. You can see</mark> it from the window.




It's a dragon! You can see another one above the fireplace.



These traces can only be seen by the visitors with the most imagination. If you can see them, you're really lucky!





It's a mystery, no-one really knows... But maybe you can find some clues in the drawing! What would you have done?



Mercedes Gulin. Translation : Deborah Lockwood. Fondation du Châi atiène: Séhastien Guemt. SFRAS. CRFATIONS VISUELLES